
2010-2011 GMT Reports for District (or Undistricted) District 5M 8



2009-2010

Month	New Club Goal		Actual Dropped <u>Clubs</u>	Gain/ Loss of <u>Clubs</u>	Gain/ Loss of <u>Clubs</u>
Jul/Aug/Sep	0	0	0	0	0
Oct/Nov/Dec	0	0	0	0	0
Jan/Feb/Mar	0	0	0	0	0
Totals	0	0	0	0	0


2010-2011

h	Club <u>Goal</u>	New <u>Clubs</u>	Dropped Clubs	Loss of Clubs	Loss of <u>Clubs</u>	
Sep	0	0	0	0	0	
Dec	0	0	0	0	0	
Mar	0	0	0	0	0	
	0	0	0	0	0	
					•	

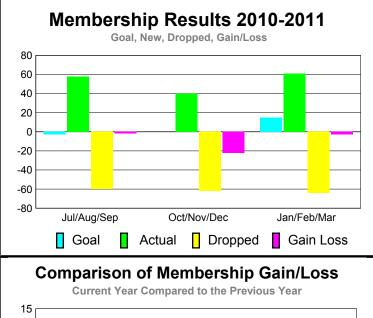
Club Results 2010-2011 Goal, New, Dropped, Gain/Loss 0 -2 -6 Jul/Aug/Sep Oct/Nov/Dec Jan/Feb/Mar Goal Actual Dropped Gain Loss

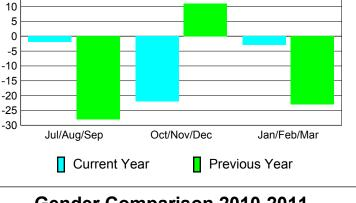


YTD Status Quo Clubs 2010-2011



	Membership Results				Membership
		201	2009-2010		
	Net	Actual	Actual	Gain/	Gain/
	Memb	New	Dropped	Loss of	Loss of
Month	Goal	Memb	Memb	Memb	Memb
Jul/Aug/Sep	-3	58	-60	-2	-28
Oct/Nov/Dec	0	40	-62	-22	11
Jan/Feb/Mar	15	61	-64	-3	-23
Totals	12	159	-186	-27	-40





Gender Comparison 2010-2011

